



➤ Activities should be presented beautifully with excellent creativity:

> Holiday Homework is mandatory to be done by all the students in a separated notebook

➤ Holiday Homework will be evaluated in overall result.

Submit your homework on 3rd July 2023



- 1. Do 1 page of writing in your cursive writing book daily
- 2. Reading time:

Reading story books enhance language and vocabulary. Make a habit of reading one story everyday.

- 3. Write the summary of the poem 'In July'
- 4. Learn and write five words with their meanings daily
- 5. Activity
- Make a invitation card of animal theme birthday party
- Write any moral based story of Akbar and Birbal on A 3 sheet and underline the nouns
- 6. Learning time :

Learn poem The Rainbow from your course book page no. 42

Learn all lesson done in your notebook

Grammar

- 1. Read the following sentences and identify the type of sentence.
- Please shut the windows and doors.
- Do you like chocolate pastries?
- My name is Astrid Gracy.
- Where are you going?
- Such a beautiful place!
- Go and try this new flavour.
- Today is Monday.
- Please clean your cupboard today.
- Turn off all the lights and fans when you leave the room.
- May I come in?
- How would you like your coffee?





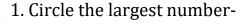


- 1. एक पेज सुलेख रोज करे।
- 2. कराए हुए सभी पाठो को दोहराए।
- 3. इकाई 2 परीक्षा पाठ्यक्रम तीन से पाँच तक अभ्यास सहित । (व्याकरण – पर्यायवाची) विलोम अनेक शब्दो के लिए एक शब्द)

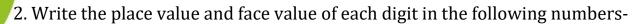
विषय संवर्धन

- 4. बहुत बड़ा है यह संसार कविता के फैलश कार्ड बनाए।
- 5. पुराने समय में युद्ध में इस्तेमाल होने वाले औज़ारों के चित्र A 4 शीट में चिपका कर नाम लिखे।

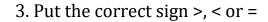




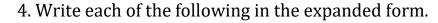
- a) 526 517 562 518
- b) 679 697 687 678
- c) 3298 3169 3578 3346
- d) 8123 8569 8268 8939



- a) 5467
- b) 2583
- c) 3729
- d) 5094



- a. 3,678____5,869
- b. 1,359____1,245
- c. 6,891____9,895
- d. 2,013___3,102



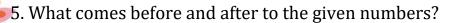
- a) 7651 =
- b) 8093 =
- c) 8666 =











S.NO

BEFORE

NUMBERS AFTER

Α

789

В

5299

 C

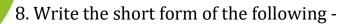
599



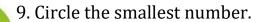
6. Write the name of each of the following numbers –

- a) 525
- b) 320
- c) 927
- 7. Complete the series:

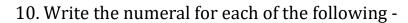
2001			2005
	2007		
2011		2014	



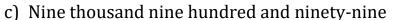
- a) 900+30+2 =
- b) 700+2 =
- c) 100+20+3=



- a) 412, 455, 318, 680
- b) 213, 549, 414, 893
- c) 766, 805, 795, 545



- a) Seven thousand eight hundred and ninety-two
- b) Five thousand six hundred and twenty-one



- d) Six thousand and six hundred
- 11. Circle the odd numbers and underline the even numbers
 - a) 4,261
- b) 279
- c) 6,298
- d) 9,123

- e) 4,172
- f) 397
- g) 6,169
- h) 9,569
- 12. Write the predecessors of the following
 - a) 2,140
- b) 4,362
- c) 4,159
- d) 7,789
- 13. Arrange each of the following is ascending order.
 - a) 1,112, 336, 9,001,8,213
 - b) 5,539, 5,583, 5,577, 5,561
 - c) 6,666, 6,869, 6,787, 6,582
- 14. Write the Roman numerals for each of the following
 - a) 27
- b) 35
- c) 19
- 15. Write the predecessor and successor of the following
 - a) 48
- b) 273
- c) 787
- 16. Arrange each of the following in descending order.
 - a) 3,638, 5,120, 845, 4,133
 - b) 2,002, 2,023, 2,046, 2,071
 - c) 745, 3,445, 434, 4,523
 - d) 7,118, 6,232, 5,261, 6,318

► *TASK-1*

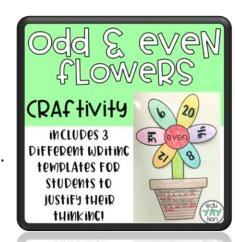
Revise chapter 1 and 2. Solve the worksheets given.

 \rightarrow Learn tables 2 to 15.

ACTIVITY - ODD AND EVEN POT STEPS: -

Create two pots for Odd and Even numbers on a colored sheet.

Go around in your house taking number suggestions from your family members and friends. (1-200)



Write those numbers on different coloured flowers and stick them on a thin ha<mark>rd</mark> surface for stability.

Segregate those numbers into Odd and Even and stick the flowers inside the correct pot.

Science

- 1) Learn lesson 3 and 4 complete with book exercise for unit test.
- 2) Read chapter 5 and 6 and fill book exercise.

ACTIVITY

- i) Paste the different type of leaves with name of plant on A4 sheet.
- ii) make list of living and non living things around you and paste images of those.
- iii) Make chart on herbivorous animals also write about them .(Roll no. 1 to 8)
- iv) Make chart on carnivorous animals also write about them .(Roll no. 9 to 14)
- v) Make chart on omnivorous animals also write about them .(Roll no. 10 to 20)

SST

- 1. Daily loud reading
- 2. U.T 2 Syllabus (ch.3and 4 learn all the work done in SST and notebook)

SUBJECT ENRICHMENT

- 1. Paste a picture of tourist attraction in Delhi. Write few lines about it and paste pictures.
- 2. Collect pictures and information of any state about food, dress and culture of the people of that state.

Note :- Do the given Enrichment in scrap book.

